December 22, 2021 State Actuary's Report

Report Highlights

Frank J. Mautino Auditor General

www.auditor.illinois.gov

State Actuary's Report of the

Actuarial Assumptions and Valuations of the State-Funded Retirement Systems

Background:

On June 18, 2012, Public Act 097-0694 was signed into law, which directed the Auditor General to contract with or hire an actuary to serve as the State Actuary. Cheiron was selected as the State Actuary. The Public Act directed the State Actuary to:

- Review assumptions and valuations prepared by actuaries of the State-funded retirement systems;
- Issue preliminary reports to the boards of trustees of the Statefunded retirement systems concerning proposed certifications of required State contributions; and
- Identify recommended changes to actuarial assumptions that the boards must consider before finalizing their certifications of the required State contributions.

On August 31, 2017, Public Act 100-0465 was signed into law, which added a sixth retirement system to be reviewed by the State Actuary. The Illinois Pension Code was revised to require the Chicago Teachers' Pension Fund (CTPF) to submit information to the State Actuary similar to the requirement for the other State-funded retirement systems.

Key Findings:

- The State Actuary, Cheiron, reviewed the actuarial assumptions used in each of the six systems' actuarial valuations for the year ended June 30, 2021, and **concluded that they generally were reasonable.** Cheiron **did not recommend any changes** to the assumptions used in the June 30, 2021 actuarial valuations.
- The combined total of the required Fiscal Year 2023 State contribution for the six retirement systems was \$10.97 billion, an increase of \$0.14 billion over the previous year. Cheiron verified the arithmetic calculations made by the systems' actuaries to develop the required State contribution and reviewed the assumptions on which it was based.
- The Illinois Pension Code (for TRS, SURS, SERS, JRS, and GARS) establishes a method that does not adequately fund the systems, back loading contributions and targeting the accumulation of assets equal to 90% of the actuarial liability in the year 2045. This contribution level does not conform to generally accepted actuarial principles and practices. Generally accepted actuarial funding methods target the accumulation of assets equal to 100% of the actuarial liability, not 90%.
- According to the systems' 2021 actuarial valuation reports, the funded ratio of the retirement systems ranged from 47.5% (CTPF) to 19.3% (GARS), based on the actuarial value of assets as a ratio to the actuarial liability. If there is a significant market downturn, the unfunded actuarial liability and the required State contribution rate could both increase significantly, putting the sustainability of the systems further into question.
- The interest rate assumption (also called the investment return or discount rate) is the most impactful assumption affecting the required State contribution amount. The retirement systems use varying interest rate assumptions ranging from 6.50 percent to 7.00 percent. The interest rate assumption was lowered by two of the systems (SURS and CTPF) for the 2021 actuarial valuations.
- One of the persistent sources of the increase in unfunded actuarial liability is due to actual contributions to the System being less than the tread water contribution (the amount needed to prevent the unfunded actuarial liability from increasing if all assumptions are met). Actual contributions

have been significantly less than the tread water cost. Each year that total contributions remain below the tread water cost, the unfunded actuarial liability is expected to grow.

Key Recommendations:

Cheiron made recommendations for additional disclosures for the 2021 valuations and recommended changes for future valuations. This year's report contains 36 recommendations compare to 37 in last year's report. Recommendations included the following:

- While making adequate contributions in the future to fully fund the systems will be challenging, Cheiron continues to recommend that the funding method be changed to fully fund plan benefits.
- Cheiron recommends the Boards continue to annually review the economic assumptions (interest rate and inflation) prior to commencing the valuation work and adjust assumptions accordingly. All of the systems complied with this recommendation prior to conducting the 2021 actuarial valuations.
- Because it is reasonable to anticipate future reductions in the discount rate, Cheiron recommended that future stress testing include the impact to the required State contribution of potential reductions in the discount rate.
- Because experience studies are performed every three years, Cheiron recommended that the phase-in period for the impact of assumption changes be reduced to three years.
- Cheiron assessed compliance with both ASOP 51 (assessment and disclosure of risk) and made recommendations to improve the disclosures related to that standard.

Background

On June 18, 2012, Public Act 097-0694 was signed into law, which directed the Auditor General to contract with or hire an actuary to serve as the State Actuary. The Public Act amended the Illinois State Auditing Act as well as sections of the Illinois Pension Code for each of the following State-funded retirement systems:

- The Teachers' Retirement System (TRS);
- The State Universities Retirement System (SURS);
- The State Employees' Retirement System (SERS);
- The Judges' Retirement System (JRS); and
- The General Assembly Retirement System (GARS).

Requirements of Public Act 097-0694

Public Act 097-0694 requires the State Actuary to conduct an annual review of the valuations prepared by the actuaries of the State-funded retirement systems. Specifically the Act requires the State Actuary to:

- Review assumptions and valuations prepared by actuaries retained by the boards of trustees of the State-funded retirement systems;
- Issue preliminary reports to the boards of trustees of the State-funded retirement systems concerning proposed certifications of required State contributions submitted to the State Actuary by those boards; and
- Identify recommended changes to actuarial assumptions that the boards must consider before finalizing their certifications of the required State contributions.

On or before November 1 of each year, beginning November 1, 2012, the boards of each of the systems must submit to the State Actuary a proposed certification of the amount of the required State contribution to the system for the next fiscal year, along with all of the actuarial assumptions, calculations, and data upon which that proposed certification is based.

On or before January 1, 2013, and each January 1 thereafter, the Auditor General shall submit a written report to the General Assembly and Governor documenting the initial assumptions and valuations prepared by actuaries retained by the boards of trustees of the State-funded retirement systems, any changes recommended by the State Actuary in the actuarial assumptions, and the responses of each Board to the State Actuary's recommendations.

On or before January 15, 2013, and every January 15 thereafter, each Board shall certify to the Governor and the General Assembly the amount of the required State contribution for the next fiscal year. The Boards' certification must note any deviations from the State Actuary's recommended changes, the reason or reasons for not following the State Actuary's recommended changes, and the

fiscal impact of not following the State Actuary's recommended changes on the required State contribution.

Requirements of Public Act 100-0465

On August 31, 2017, Public Act 100-0465 was signed into law, which added a sixth retirement system to be reviewed by the State Actuary. The Illinois Pension Code was revised to require the Chicago Teachers' Pension Fund (CTPF) to submit information to the State Actuary similar to the requirement for the other State-funded retirement systems. Public Act 100-0465 specified the following regarding the Chicago Teachers' Pension Fund:

- For State fiscal year 2018, the State shall contribute \$221,300,000 for the employer normal cost.
- Beginning in State fiscal year 2019, the State shall contribute an amount equal to the employer normal cost for that fiscal year.
- On or before November 1 of each year, beginning November 1, 2017, the
 Board shall submit to the State Actuary, the Governor, and the General
 Assembly a proposed certification of the amount of the required State
 contribution to the Fund for the next fiscal year, along with all of the actuarial
 assumptions, calculations, and data upon which that proposed certification is
 based.
- On or before January 1 of each year, beginning January 1, 2018, the State Actuary shall issue a preliminary report concerning the proposed certification and identifying, if necessary, recommended changes in actuarial assumptions that the Board must consider before finalizing its certification of the required State contributions.
- On or before January 15, 2018, and each January 15 thereafter, the Board shall
 certify to the Governor and the General Assembly the amount of the required
 State contribution for the next fiscal year. The Board's certification must note
 any deviations from the State Actuary's recommended changes, the reason or
 reasons for not following the State Actuary's recommended changes, and the
 fiscal impact of not following the State Actuary's recommended changes on
 the required State contribution.

Contracting with the State Actuary

On July 12, 2012, the Office of the Auditor General issued a Request for Proposals for the services of a State Actuary. On August 24, 2012, the contract was awarded to Cheiron. Cheiron is a full-service actuarial and consulting firm with offices in seven locations throughout the United States. Cheiron has experience working with multiple public pension plans around the country.

Review of the Actuarial Assumptions

Cheiron reviewed the actuarial assumptions used in each of the six systems' actuarial valuations for the year ended June 30, 2021, and concluded that they were reasonable. Cheiron did not recommend any changes to the assumptions used in the June 30, 2021 actuarial valuations.

Cheiron did recommend additional disclosures for the 2021 valuations and also recommended changes for future valuations. The systems' responses to Cheiron's preliminary reports can be found in Appendix C of this report.

Digest Exhibit 1 summarizes the recommendations made to the retirement systems. At the end of each of the reports located in Chapters One through Six is a chart summarizing the status of recommendations made by the State Actuary in last year's 2020 report. This year's report contains 36 recommendations compared to 37 recommendations made in last year's report.

The following sections discuss some of the key assumptions and recommendations. Further details on the assumptions and recommendations are contained in the State Actuary's preliminary reports for each of the retirement systems, found in Chapters One through Six of this report.

Digest Exhibit 1 RECOMMENDATIONS TO THE RETIREMENT SYSTEMS

Recommendations	TRS	SURS	SERS	JRS	GARS	CTPF

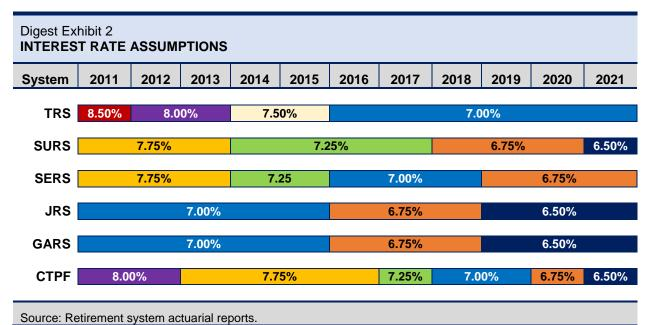
Cheiron reviewed the actuarial assumptions and concluded that not have any recommended changes to assumptions this year		ere reaso	onable. C	Conseque	ently, Che	iron did
Recommended Additional Disclosures for the 2021 Actual	rial Valu	ations:				
 Include a more detailed explanation of how the new entrant assumption was developed 	✓					
Recommended Changes for Future Actuarial Valuations:				,	,	
 Annually review the economic assumptions (interest rate and inflation rate) and adjust assumptions accordingly 	✓	1	✓	✓	✓	✓
Future stress testing include the impact to the required State contribution of potential reductions in the discount rate		✓		✓	✓	✓
 To better comply with ASOP 51, explain how each risk identified would reasonably be anticipated to significantly affect the specific plan's future financial condition 		✓	✓	✓	✓	
 Related to ASOP 51, for each identified risk, provide an assessment, preferably quantitative, that considers the specific circumstances of this plan 		✓	✓	✓	✓	
 Provide additional information about the new entrant population used in the projection such as the average age and service of the population each year 	√					
 Revise the inactive vested buyout assumption for future valuations so members who have already been offered a buyout and not taken it are not assumed to take a buyout 	√					
 Increase the Full-Time future service accrual rate assumption to 1.0 years of service and consider changes to non-full-time member future service accrual rates 	✓					
Disclose historical values of the maturity measures that are significant to understanding the risks identified	✓					
 Provide additional explanation and justification for methods used to develop the mortality assumptions 			✓			
Other Recommendations:						
 Change the funding method to fully fund plan benefits and increase contributions to a level that is expected to prevent the unfunded actuarial liability from growing 	√	✓	√	✓	✓	
 Reduce the phase-in period for the impact of assumption changes to three years 	✓	✓	✓	✓	✓	
 Given the changes to the accelerated pension benefit assumption, include in the report the basis for the changes 			✓			

Economic Assumptions

Cheiron reviewed the economic assumptions utilized in the actuarial valuations for each of the six retirement systems. The following sections discuss two of those assumptions – the interest rate assumption and the inflation assumption.

Interest Rate Assumption

The interest rate assumption (also called the investment return or discount rate) is **the most impactful assumption affecting the required State contribution amount**. This assumption is used to value liabilities for funding purposes. The retirement systems use varying interest rate assumptions. Digest Exhibit 2 shows the interest rate assumptions for each of the six retirement systems for every year since 2011. As can be seen in the exhibit, the interest rate assumption was lowered by two of the systems (SURS and CTPF) for the 2021 actuarial valuations.



Cheiron concluded that the interest rate assumptions for all of the systems were reasonable. However, because it is reasonable to anticipate future reductions in the discount rate, Cheiron recommended that future stress testing include the impact to the required State contribution of potential reductions in the discount rate.

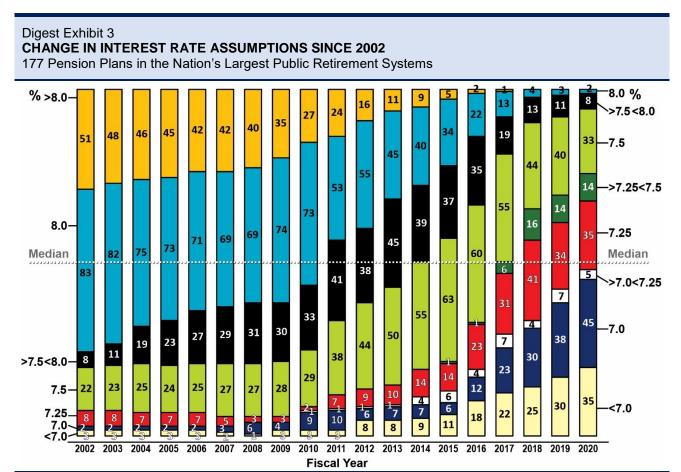
As it did in last year's report, Cheiron again recommended that the Boards annually review the economic assumptions (interest rate and inflation) prior to commencing the valuation work and adjust assumptions accordingly. All of the systems complied with this recommendation prior to conducting the 2021 actuarial valuations.

Cheiron noted that declining interest rates have forced pension plans to either reduce their discount rates, increase their exposure to investment risk, or some combination of the two. For example, in 2001 the yield on 10-year Treasury

bonds (a proxy for a risk free investment) was 5.3%. To achieve an assumed return of 8.0%, a system's investments had to outperform the yield on the 10-year Treasury by 2.7%. As of June 2021, the yield on the 10-year Treasury is now 1.5%, and to achieve an assumed return of 6.5%, a system's investments need to exceed the 10-year Treasury yield by 5.0%. So, even though, in this example, a system reduced its assumption by 150 basis points, it still has to take more investment risk in 2021 to meet its assumption than it did in 2001.

Cheiron discussed the nationwide movement among pension plans to lower the interest rate assumption. The Public Plans Database is maintained by a partnership between the Center for State and Local Government Excellence and the Center for Retirement Research at Boston College with support from the National Association of State Retirement Administrators. This database contains historical information on large public pension plans, including key assumptions used in their actuarial valuations. Digest Exhibit 3 shows the change in the interest rate assumptions for 177 public pension plans from 2002 through 2020 as of October 27, 2021.

The exhibit shows the shift to lower interest rate assumptions. In 2002, 134 of the 177 plans (76%) used an interest rate assumption of 8.0% or higher. The data as of October 27, 2021, shows that this number has dropped to only 2 of 177 plans



Source: Public Pension Database as of October 27, 2021.

(1%) that use an interest rate of 8.0% or higher. The median assumption has fallen to 7.25%. Since 2016, 132 of the 177 plans have reduced the interest rate assumption with an average reduction of 0.43%. In addition, in 2020, 80 plans have adopted a rate of 7.0% or lower.

Inflation Assumption

The six retirement systems all use an inflation assumption of 2.25% (see Digest Exhibit 4). One of the systems (TRS) lowered the inflation assumption for the 2021 valuations.

Cheiron concluded that the inflation assumptions used by the six retirement systems were reasonable. Cheiron's rationale for concurring with the inflation assumptions includes the following:

- The August 2021 Old-Age, Survivors, and Disability Insurance Trustees Report projects that over the long-term (next 75 years), inflation will average between 1.8% and 3.0%. Under the intermediate cost projection, the Social Security Administration uses an assumption of 2.4%.
- Cheiron presented three inflation comparisons: 1) the distribution of inflation expectations for the Third Quarter 2021 survey of professional economic forecasters published by the Philadelphia Federal Reserve; 2) the 2021 Horizon survey of investment consultant capital market assumptions (20-year); and 3) the 2020 inflation assumptions used by plans in the Public Plans Database. The 2.25% rate used by the six systems is near the middle of the range projected by professional economic forecasters and investment consultants, and is on the low end of the range used by other public plans.

The inflation assumption primarily impacts the salary increase assumption. The salary increase assumption is generally comprised of the inflation assumption and a productivity, or real wage growth assumption.

Digest Exhibit 4
INFLATION ASSUMPTIONS
June 30, 2021 Valuation

System	Inflation Rate	Notes
Teachers' Retirement System	2.25%	Lowered from 2.50% for the June 30, 2021 actuarial valuation
State Universities Retirement System	2.25%	Lowered from 2.75% for the June 30, 2018 actuarial valuation
State Employees' Retirement System	2.25%	Lowered from 2.50% for the June 30, 2019 actuarial valuation
Judges' Retirement System	2.25%	Lowered from 2.50% for the June 30, 2019 actuarial valuation
General Assembly Retirement System	2.25%	Lowered from 2.50% for the June 30, 2019 actuarial valuation
Chicago Teachers' Pension Fund	2.25%	Lowered from 2.50% for the June 30, 2020 actuarial valuation
Source: Retirement system actuarial reports	S.	

Demographic Assumptions

The retirement systems utilize a number of demographic assumptions such as mortality rates, disability rates, and termination rates. Cheiron reviewed the demographic assumptions and concluded that they were reasonable. Cheiron included additional analysis in its reports on each of the systems. Cheiron collected data from past valuation reports and presented a historical review of past demographic and salary increase experience gains and losses. Results were presented in a chart which showed the pattern of annual gains and losses attributable to different sources. These charts can be found in Chapters One through Six. Different measures were used for each system depending on the information available but sources used included:

- Active and retiree mortality;
- Disability;
- New entrants;
- Benefit recipients;
- Salary increases;
- Retirement; and
- Terminations.

An examination of these trends can be used to determine if adjustments need to be made to assumptions or if additional disclosures need to be made in the actuarial valuation reports. Additional details on the demographic assumptions examined can be found in the chapters for each of the six retirement systems.

Proposed Certification of Required State Contribution

Each of the six retirement systems submitted to the State Actuary a proposed certification of the amount of the required State contribution for that system. Cheiron verified the arithmetic calculations made by the systems' actuaries to develop the required State contribution and reviewed the assumptions on which it was based. Digest Exhibit 5 shows the amounts of proposed State contributions submitted by the systems for Fiscal Year 2023 and compares it to the previous year's contribution. Overall, the required State contribution increased from \$10.83 billion to \$10.97 billion, an increase of \$0.14 billion.

Digest Exhibit 5 AMOUNTS OF STATUTORILY REQUIRED STATE CONTRIBUTIONS

System	State Contribution (for Fiscal Year 2022)	State Contribution (for Fiscal Year 2023)
Teachers' Retirement System	\$5,694,106,973	\$5,894,032,209
State Universities Retirement System	\$2,106,648,000	\$2,123,615,000
State Employees' Retirement System	\$2,586,086,000	\$2,484,585,000
Judges' Retirement System	\$152,422,000	\$142,659,000
General Assembly Retirement System	\$27,820,000	\$27,174,000
Chicago Teachers' Pension Fund ¹	\$264,848,000	\$295,302,000
Total	\$10,831,930,973	\$10,967,367,209

¹The State contribution for CTPF is limited to the employer normal cost for that fiscal year.

Source: 2021 Retirement system actuarial valuation reports.

Cheiron noted that, in accordance with 30 ILCS 5/2-8.1, its review does not include a replication of the actuarial valuation results. Beginning with the December 2014 State Actuary Report, Cheiron recommended that the Boards periodically undertake a full scope actuarial audit, utilizing the services of a reviewing actuary. Such an audit should fully replicate the original actuarial valuation, based on the same census data, assumptions, and actuarial methods used by the Systems' actuaries. This does not apply to CTPF as Cheiron's review of CTPF is more limited in scope.

Prior to this year, two of the systems (TRS and SURS) complied with this recommendation but SERS, JRS, and GARS had not. However, the Boards have retained an independent actuary to perform a full scope actuarial audit which is expected to be completed by January 2022.

Actuarial Funding Methods

Actuarial funding methods consist of three components: (1) the actuarial cost method, which is the attribution of total costs to past, current, and future years; (2) the asset valuation method (i.e., asset smoothing); and (3) the amortization method.

Actuarial Cost Method

All of the retirement systems use the Projected Unit Credit cost method to assign costs to years of service. This method is required under the Illinois Pension Code. Cheiron had no objection to using the Projected Unit Credit cost method as it is an acceptable method that is used by other public sector pension funds. However, Cheiron would prefer the Entry Age Normal funding method as it is more consistent with the Pension Code's requirement for level percentage of pay funding.

Under the Projected Unit Credit method, the benefits of active participants are calculated based on their compensation projected with assumed annual increases to ages at which they are assumed to leave the active workforce by any of these causes: retirement, disability, turnover, or death. Only past service (through the valuation date but not beyond) is taken into account in calculating these benefits. The present value of these benefits based on past service and future compensation is the actuarial accrued liability for a given active participant. Under the Projected Unit Credit cost method, the value of an active participant's benefits tends to increase more sharply over their later years of service than over their earlier ones.

As a result of this pattern of benefit values increasing, while the Projected Unit Credit method is not an unreasonable method, more plans use the Entry Age Normal funding method to mitigate this effect. It should also be noted that the Entry Age Normal method is the required method to calculate liability for the Governmental Accounting Standards Board Statements 67 and 68.

Asset Valuation Method

The actuarial value of assets for the systems is a smoothed market value. Unanticipated changes in market value are recognized over five years for all of the systems except CTPF, which smooths over four years. The primary purpose for smoothing out gains and losses over multiple years is so fluctuations in the contributions will be less volatile over time than if based on the market value of assets. Cheiron concurred with the use of the asset smoothing method noting that smoothing the market gains and losses over a period of years to determine the actuarial value of assets is a generally accepted approach in determining actuarial cost.

Amortization Method

The mandated State contribution is based on a determination of the level percentage of payroll that is expected to achieve a 90% funded ratio in 2045 (2059 for CTPF). While not a traditional amortization method, this methodology

effectively amortizes a portion of the unfunded actuarial liability over the remaining period until 2045, which is currently 25 years.

One of the principles of funding public plans identified by the American Academy of Actuaries is that there should be "a plan to make up for any variations in actual assets from the funding target within a defined and reasonable time period." Because it only targets 90%, the State method does not include a plan to achieve the funding target over any period of time.

Typical public plan amortization methods are designed to increase each year by expected payroll growth. Under the State mandated method, however, the effective amortization payment increases each year by more than the expected growth in payroll. As a result, the State mandated method defers payments on the unfunded actuarial liability further into the future than under typical public plan amortization methods.

State Mandated Funding Method

The Illinois Pension Code (for TRS, SURS, SERS, JRS, and GARS) establishes a method that does not adequately fund the systems, back loading contributions and targeting the accumulation of assets equal to 90% of the actuarial liability in the year 2045. This contribution level does not conform to generally accepted actuarial principles and practices. Generally accepted actuarial funding methods target the accumulation of assets equal to 100% of the actuarial liability, not 90%.

Cheiron continues to recommend that the funding method be changed to fully fund plan benefits. The funding method should ultimately target 100% of the actuarial liability, and contributions should ramp up as quickly as possible to a level that is expected to prevent the unfunded actuarial accrued liability from growing and remain high enough to reduce the unfunded actuarial liability each year until the plans are ultimately 100% funded. While making adequate contributions will be challenging, continuing the practice of underfunding the systems increases the risk of needing even larger contributions in the future that may make the systems unsustainable.

In the actuarial valuation reports, the systems' actuaries discuss their concerns with the State mandated funding method. The actuarial valuation reports include

Digest Exhibit 6 SYSTEM FUNDED RATIO (ACTUARIAL VALUE OF ASSETS)

System	Funded Ratio
Teachers' Retirement System	42.5%
State Universities Retirement System	43.8%
State Employees' Retirement System	41.1%
Judges' Retirement System	42.0%
General Assembly Retirement System	19.3%
Chicago Teachers' Pension Fund	47.5%
Source: 2021 actuarial valuation reports.	

recommended funding policies that conform to a goal of full funding within a reasonable time period and conform with generally accepted actuarial principles and practices.

Based on the systems' 2021 actuarial valuation reports, the funded ratio of the systems ranged from 47.5% (CTPF) to 19.3% (GARS) based on the actuarial value of assets as a ratio to the actuarial liability (see Digest Exhibit 6). If there is a significant market downturn, the unfunded actuarial liability and the required State contribution rate could both increase significantly, putting the sustainability of the systems further into question. Cheiron recommended stress

testing be done to better understand risks to the sustainability of the systems.

Recognition of Changes in Actuarial Assumptions

Public Act 100-0023, effective July 6, 2017, modified the State's funding policy to require that the contribution impact of all assumption changes be phased-in over a five-year period. As such, the Act delays the funding of the System. Assumption changes are intended to more accurately anticipate the obligations for funding based on the most recent experience analysis and forward-looking changes to future investment returns. However, only one-fifth of the impact of these changes are now recognized from the date of adoption. The remainder of the impact is recognized over four additional years such that the full impact is

only recognized at the end of a five-year period beginning at the date of adoption. This phase-in provides time to adjust to a higher level of contributions.

However, the Conference of Consulting Actuaries White Paper on Actuarial Funding Policies and Practices for Public Pension Plans recommends that the "phase-in period should be no longer than the time period until the next review of assumptions." Because experience studies are performed every three years, Cheiron recommended that the phase-in period for the impact of assumption changes be reduced to three years. However, changing the funding method is under the jurisdiction of State law and not the Retirement Systems.

Assessment and Disclosure of Risk

A new Actuarial Standard of Practice (ASOP) was introduced, ASOP 51, and was effective for the systems' actuarial valuation starting June 30, 2019. ASOP 51 provides guidance to actuaries on the assessment and disclosure of risks to help readers of the actuarial valuation report "understand the effects of future experience differing from the assumptions used" and "the potential volatility of future measurements resulting from such differences."

Cheiron assessed compliance with ASOP 51 for five of the systems (TRS, SURS, SERS, JRS, and GARS.) For four of the systems (SURS, SERS, JRS and GARS), Cheiron recommended:

- The actuary explain how each risk identified would significantly affect the specific plan's future financial condition.
- For each identified risk the actuary provide an assessment, preferably quantitative, that considers the specific circumstances of this plan.

Analysis Of Funding Adequacy

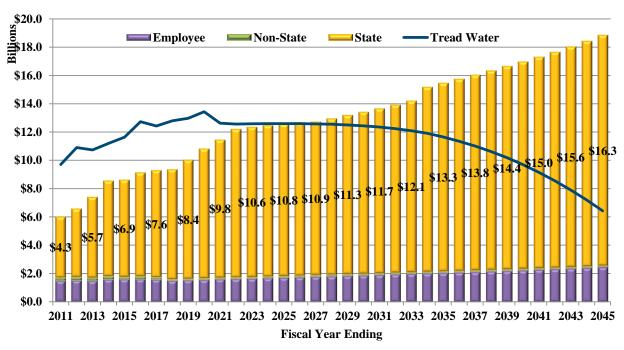
Cheiron examined the adequacy of the funding for the systems, including funded ratio, the sources of changes in the unfunded actuarial liability, and projections of the unfunded actuarial liability. This analysis is contained in the State Actuary's preliminary reports for each of the retirement systems, found in Chapters One through Six of this report.

One of the persistent sources of the increase in unfunded actuarial liability is due to actual contributions to the System being less than the tread water contribution (the amount needed to prevent the unfunded actuarial liability from increasing if all assumptions are met).

Digest Exhibit 7 shows the combined historical and projected contributions for five of the systems (TRS, SURS, SERS, JRS, and GARS). As the chart below shows, actual contributions have been significantly less than the tread water cost. Each year that total contributions remain below the tread water cost (blue line), the unfunded actuarial liability is expected to grow. As shown in the graph below, the contributions from the State will need to increase before the total contribution reaches the tread water contribution and begins to pay down the unfunded actuarial liability.

Digest Exhibit 7 HISTORICAL AND PROJECTED CONTRIBUTIONS COMPARED TO TREAD WATER COST

Historical and Projected Contributions



Source: Cheiron analysis of system funding adequacy.

Responses to the Recommendations

Each of the six retirement systems provided responses to Cheiron's recommendations contained in the preliminary reports. The systems generally agreed with Cheiron's recommendations. The complete responses are in Appendix C.

This annual review was conducted by Cheiron, the State Actuary, with the assistance of the staff of the Office of the Auditor General.

SIGNED ORIGINAL ON FILE

JOE BUTCHER Division Director

This report is transmitted in accordance with Section 5/2-8.1(c) of the Illinois State Auditing Act.

SIGNED ORIGINAL ON FILE

FRANK J. MAUTINO Auditor General

FJM:DJB